


Braun Chair Topper®

Stow or retrieve your wheelchair in 30 seconds from a car-top compartement.





Chair hook lowers within easy reach of the driver.



The plastic shell is always delivered in white, but can be painted to match the vehicle's exterior.

Developed to assist wheelchair users who are able to transfer, the Chair Topper automatically folds and stores a conventional folding wheelchair inside a weatherresistant car-top compartment. The smooth operation ensures your chair is carefully handled and transported without damage or wear and tear. A convenient hand-held control operates the folding, lifting and storing of your wheelchair. Due to its horizontal operation, the Chair Topper may be operated in home or public parking garages, with a minimum amount of space required beside the vehicle – a great feature for tight parking situations.

Quick facts

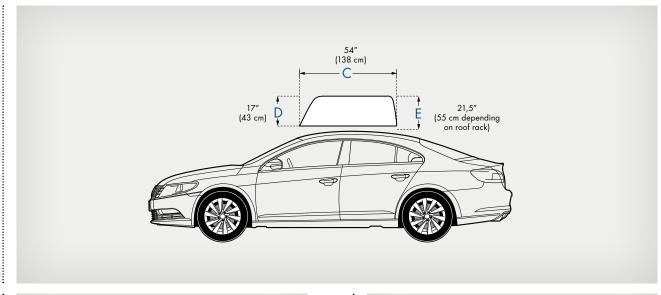
- Complete operation takes only 30 seconds
- Stores and folds automatically most conventionally folding wheelchair inside a water tight plastic cover that mounts to the top of most vehicles
- Single rocker switch located in a user-friendly hand-held control operates the lifting, folding and storing
- · Available in driver- and passenger-side models
- Adds only circa 55 cm in height to vehicle, depending on roof rack
- Lifting capacity is 20 kg
- Manual release located inside an easily-accessible door
- Powder coated aluminum frame construction with a fully enclosed (top and bottom) plastic shell
- EMC test approved and CE-marked

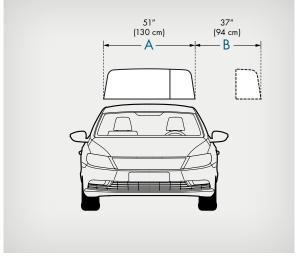
To guarantee your safety all Autoadapt and Braun products are designed and tested according to current directives and standards.

AUTOADAPT UK LTD

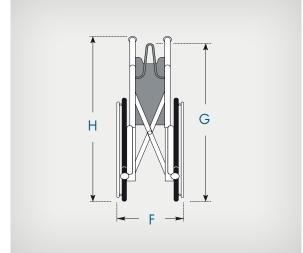
Braun Chair Topper®

Dimensions





Front view chair dimensions



	80 yet suf	side side	Width	Sugge	lendit	Height,	Estind ^{ie}	dddedheidh dddeheidh	Lifting C	dodeit ^y Unit meigh
Chair Topper			Α	В	С	D	Е			
L710X-E L710XR-E	12 V 12 V	L R	130 130	94 94	13 <i>7</i> 13 <i>7</i>	43 43	55 55	30 sec 30 sec	20 20	56 56

All dimensions are given in cm and kg, and for reference only. Maximum wheelchair weight: 20 kg. Maximum wheelchair depth (back of rear wheels to tip of footrests): 113 cm.

Matinum	Motinun	height horizonde heir
F	G	Н
23	88	102
25	87	100
28	86	98
30	85	97
33	84	95
36	83	93
	23 25 28 30 33	23 88 25 87 28 86 30 85 33 84