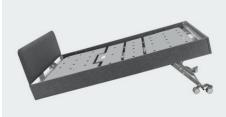


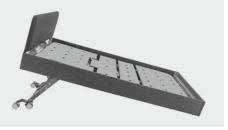


Luxa Homecare Endless Bed















www.activemedicalsupplies.com.au

Luxa Homecare Endless Bed



The Luxa is a premium homecare bed that is designed to give the user ultimate comfort and care, while maintaining dignity and style in the bedroom.

This bed is packed with premium features such as an autoregression backrest, manual vascular support, a high height of 725mm, a low height of 150mm height and optional bluetooth handsets. It also has optional accessories including a sturdy horizontal rail, allowance for self-help poles, underbed lights and more.

Product Benefits:

- Extremely Low Minimum Position
- Vertical Lift
- Auto-Regression Backrest
- Ash or Ocean Padded Headboard with Full Padded Surround
- Proudly Australian made
- Optional features and styles can be added at time of manufacture (contact the team for more)


Optional Headboards - Low or High Profile Footboard Available.

Upholstered – Plain Padded Headboard & Plain Full Surround



Upholstered – Jersey Padded Headboard & Plain Full Surround

Take your pick of standard colours -



Specifications:

Size	Single	
External Dimensions	2160 x 1000 mm	
Sleeping Surface	2040 x 900 mm	
High Position	725 mm	
Low Position	150 mm	
Backrest / Knee Angle	62°/35°	
TR / ATR Angle	15°/15°	
SWL	250 kg	

Also Available:

Size	King Single	Double	Queen
External Dimensions	2160 x 1170 mm	2160 x 1470 mm	2160 x 1600 mm
Sleeping Surface	2040 x 1070 mm	2040 x 1370 mm	2040 x 1500 mm
High Position	725 mm	725 mm	725 mm
Low Position	150 mm	170 mm	170 mm
Backrest / Knee Angle	62°/35°	62°/35°	62°/35°
TR / ATR Angle	15°/15°	15°/15°	15°/15°
SWL	250 kg	250 kg	250 kg

www.activemedicalsupplies.com.au